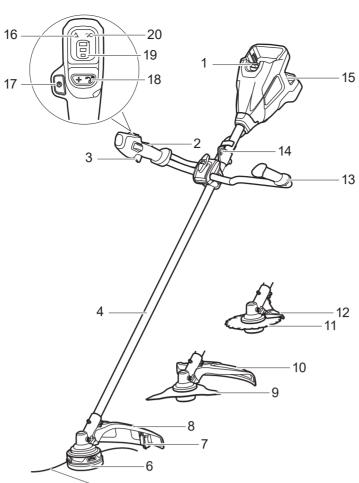


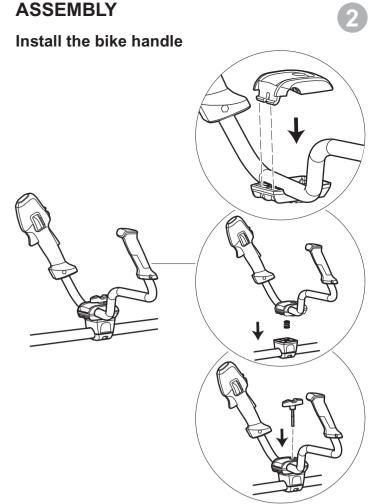
*String Trimmer represents for Grass Trimmer Depending on the model purchased, packaging will contain different accessories and parts. Refer to the package for more details.

KNOW YOUR PRODUCT



- Battery release button Safety-lock button
- 2. 3. Trigger
- Shaft
- Cutting line
- Trimmer head
- String cut-off blade
- Trimmer guard
 Brush cutter blade
- 9.
- 10. Brush cutter guard 11. Brush saw blade
- 12. Brush saw guard
- 13. Bike handle
- 14. Strap bracket
- 15. Battery compartment
- 16. Warning indicator
- 17. Power button
- 18. Speed button / Reverse button
- 19. Speed indicator 20. Reverse indicator









greenworkscommercial.com P0805547-01 Rev B

Install the cutting equipment

• Trimmer guard & trimmer head



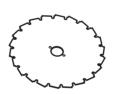
• Brush cutter guard & brush cutter blade



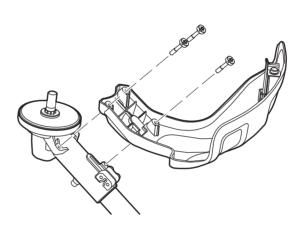


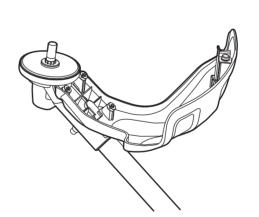
• Brush saw guard & brush saw blade



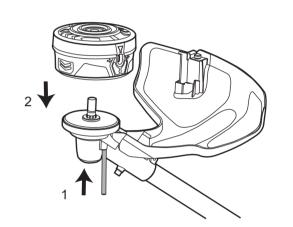


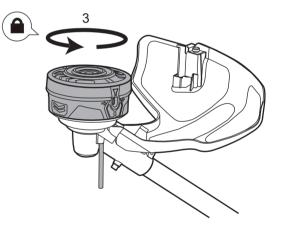
Install the trimmer guard



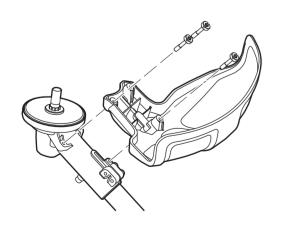


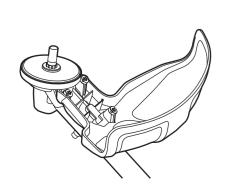
Install the trimmer head



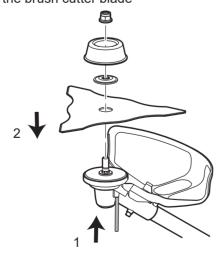


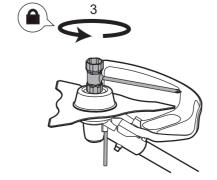
Install the brush cutter guard



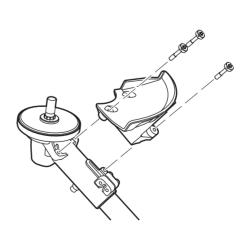


Install the brush cutter blade





Install the brush cutter guard





Install the brush cutter blade

